Ultra low emission burner



Controlled heat. All night long.

chinook 30

wood fire



Blaze King has been making wood fires for 30 years. Our wood fires have a reputation for craftsmanship and performance. Designed for the home where reliability, efficiency and performance is demanded to provide you with controlled heat all night long.

An ultra low emission burner, able to be installed into any home.

- 69% efficient
- 9.2kW maximum heat output (as tested)
- Overnight burn
- Built in thermostat no electricity required
- Modern wood fire design
- Extra large firebox, with large viewing window
- Ash only floor protector required



Features & Benefits

Size matters

a firebox big enough to hold enough wood for your busy lifestyle and allow you to get a full night's sleep without having to re-load.

Clean burning

amongst the cleanest and most efficient wood fires available. Reducing emissions and lessening your impact on the environment.

Stood the test of time

catalytic combustion technology certified over 30 years ago in North America. A refined version of this technology is what you see in every Blaze King today.

Thermostat control

no electricity required. The built in thermostat constantly monitors the heat output of your fire and adjusts the air required for combustion.

Easy to operate

light the fire in the autumn and turn it off in the spring. It is like a slow cooker. No need to continuously feed the fire, you just load it and leave it.

Lower heating costs

the efficiency of the exclusive thermostat and catalytic combustor technology allows you to burn up to 33% less wood.

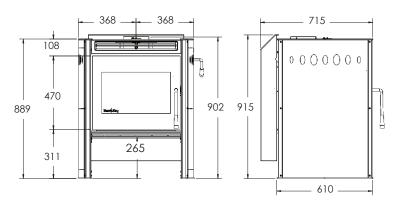
Less cleaning

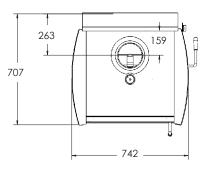
produces very fine ash because every last drop of energy is extracted from the wood, allowing you to go for long periods without having to empty your fire.

Door design

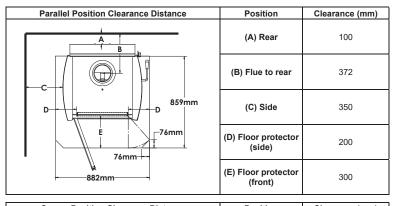
a steel frame around the door opening adds strength to the firebox and creates a tight seal.

Dimensions





Minimum Clearances



Corner Position Clearance Distance	Position	Clearance (mm)
859mm 882mm	(F) Corner to side	100
	(G) Flue to side	508
	(H) Flue to corner	718
	(I) Floor protector (side)	200
	(J) Floor protector (front)	300



